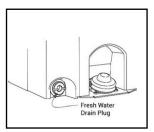


HOW TO FILL HANDWASH STATION



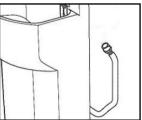
- 1. Unscrew the 1" fill plug located at the top side of the water basin. Insert a hose and fill with a few gallons of water to perform a system check. Depress the foot pump a few times to "prime" the sink (the pump has a built-in-check valve that will hold a prime between uses).
- 2. Once priming is complete, continue filling water to capacity. Tighten plug when finished.

HOW TO EMPTY STATION



Emptying Fresh Water

3. Unscrew the 1" plug located at the bottom of the sink close to the foot pump. Tighten the screw once drainage is complete.



Emptying Gray Water

4. Once sink has been moved to a proper drain location, pull hose out from the rib on the holding tank. Remove hose cap and empty the gray water. Replace the cap when finished.

REFILLING SOAP DISPENSER



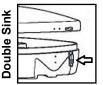
Open dispenser by turning lid counter clockwise and lifting the lid off. Fill with 30 ounces of liquid soap and reinstall the lid.



FILLING PAPER TOWEL DISPENSER







- For Single Sink ONLY: Position hands on both sides of the cover. While pulling out on both sides lift up the cover.
- For Double Sink ONLY: Release the lock on the dispenser as shown in the picture. Lift up the lid to reveal trays.
- Place the package of towels on the tray(s) with the fold of the towel facing downward. Pull the first towel through the middle opening of the tray.
- · Close the cover.

Dispensers are designed to accept towels no wider than 9.5" wide.

ELECTRIC UNITS SPECIFIC ONLY

- Heating element is controlled by a built in thermostat to maintain temperature of 110 degrees Celsius. If water level drops too low, float switch should turn off power of heating element.
- Unit must be filled prior to plugging in the heater.
- Unit may take up to 1 hour to heat depending on initial water temperature.

TROUBLESHOOTING

PROBLEM	QUICK FIX
	Check if all plugs are securely fitted and tightened.
Water leaks	Fill the tank with a few gallons of water. Depress the foot pump a few times to prime the tank before filling tank to capacity.

BEFORE RETURNING

- Additional cleaning charges to apply if returned dirty
- Water reservoir must be emptied and unit must be wiped dry.
- Water tanks are emptied.